Gatwick's Northern Runway Project

Briefing for Eastbourne Borough Council's Scrutiny Committee



There is a strong case for growth, supported by national policy

Government policy and scenarios underpin our plans:

- 1. DfT Forecasts of Aviation Demand (2017 and 2022)
- 2. Airports National Policy Statement (2018)
- 3. Making Best Use of Existing Runways (2018)

The Northern Runway Project case for passengers, stakeholders and local communities:

- 1. Enable pent-up demand for flying in the South East to be met, creating jobs and GVA in the process
- 2. Satisfy current demand for slots from existing airlines that want to grow (both short and long haul) and new airlines wishing to enter Gatwick increasing market competition
- 3. Enable main runway peak operations to run at an average of 48 movements per hour (rather than 55), creating greater resilience to disruption
- 4. Reduce taxi times, runway hold times and airborne holding (stacking) by 33%, 43% and 25% respectively
- 5. Reduce the risk of delay and time overruns to the benefit of passengers, airlines and the local community.





Our Northern Runway

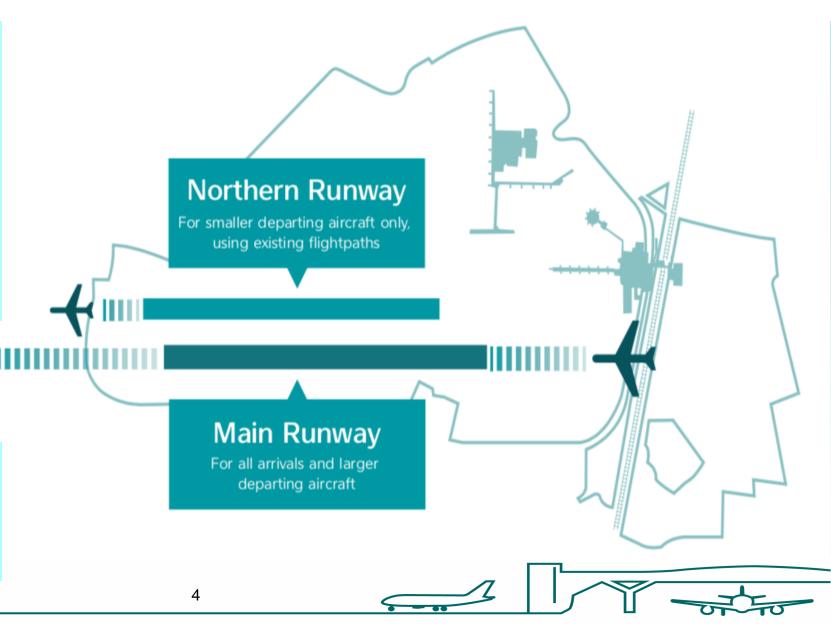




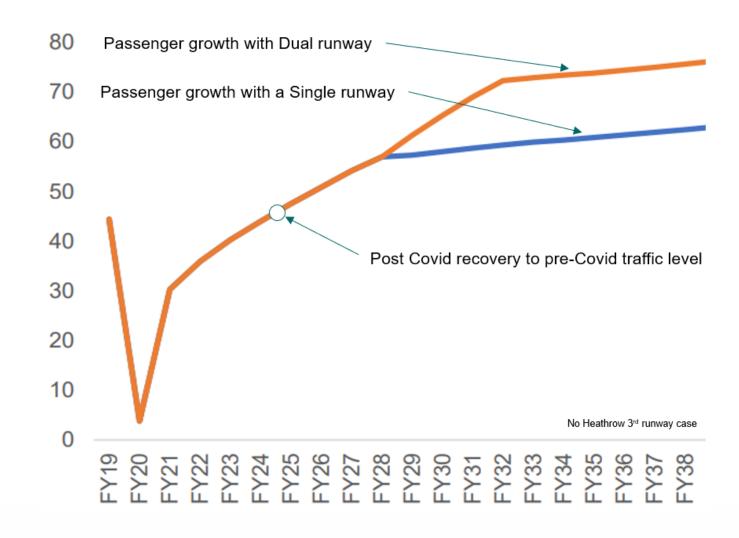


Only one runway is in use at any one time — improved capacity comes from using the necessary dead period after a landing on the main runway (while the aircraft slows down and vacates the runway) to allow a take-off on the Northern Runway.

Minimal airspace changes are required to facilitate this and these have already been approved by the CAA in 2020.



Passenger number projections



DUAL runway

- 80 million passengers per year by 2047
- 386k flights per year

SINGLE runway

- 67 million passengers per year by 2047
- 320k flights per year

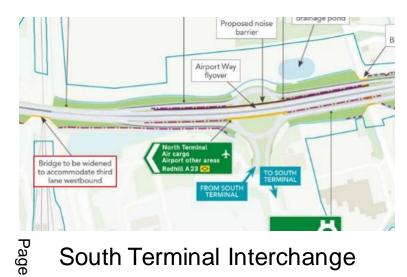




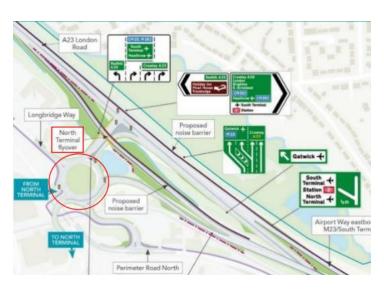
Airfield Infrastructure required

Small extensions to North & South Terminals New Pier 7 & stands Page 6 Taxiway changes Taxiway changes

Surface Access Improvements



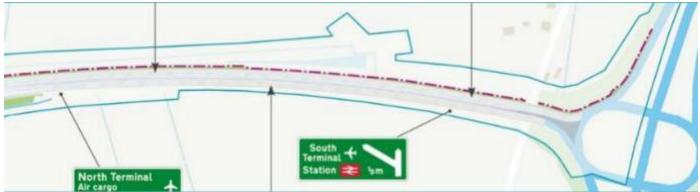
South Terminal Interchange



North Terminal Interchange



Longbridge Roundabout



M23 Spur

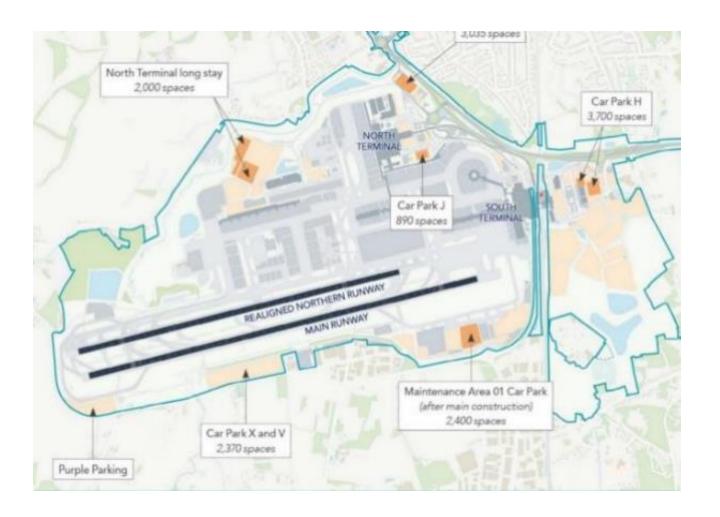
A number of changes were proposed to the road network around Gatwick in a second consultation in Summer 2022





Car parking locations

- Total additional parking spaces now proposed for NRP = c.900
- This represents a reduction in provision per mppa from 1,000 (2019) to 765 (2038 with NRP)

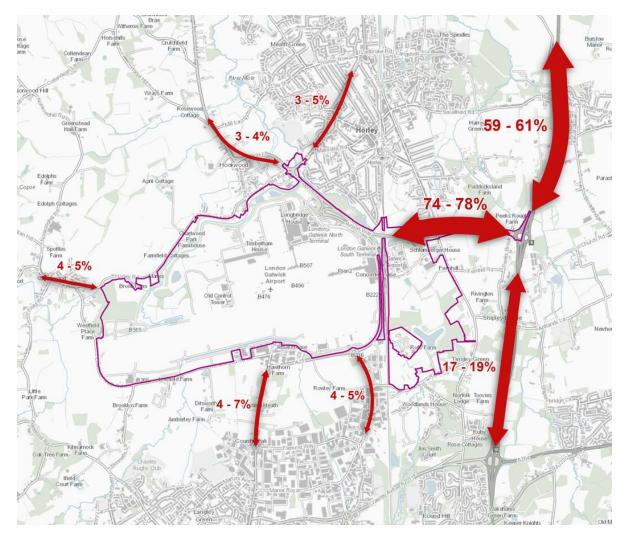






Transport and local infrastructure

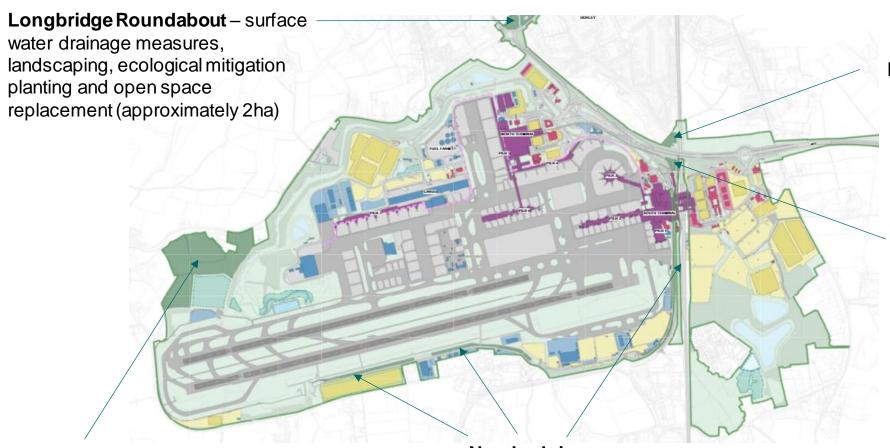
Share of airportrelated (with Northern Runway operation) future traffic on local roads:







Potential Environmental Mitigation Areas



replacement open space (approximately 0.6ha)

replacement open space (approximately 0.4ha)

New hedging

Brook Farm – ecological habitat creation (approximately 19ha required)





Ecology and Biodiversity

Museum Field



Page

Car Park B



Longbridge Roundabout



- The project has been exploring ways to maintain or improve the overall biodiversity balance following the Environment Act being granted Royal Assent in 2021, as well as replacing any loss of public open space.
- Several areas of on-airport and off-airport land have been selected and the Summer 2022 consultation contained early concept designs for how these might contribute to delivering the required outcomes.

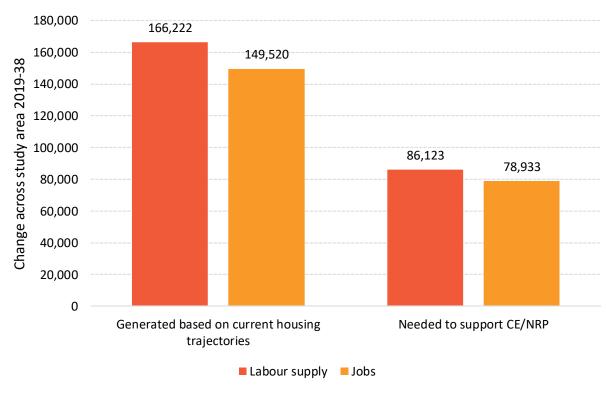
Housing impact

- Assessed 12 scenarios total over 2019-38 period
- Outcomes:

Page

- Current housing trajectories expected to yield 166,000 labour force growth, supporting 149,000 jobs
- Forecast job growth (with the Project) is 86,000 which would require labour force growth of 79,000
- Conclusion Current housing trajectories would provide more than enough labour supply

Outcomes – Labour supply and jobs:







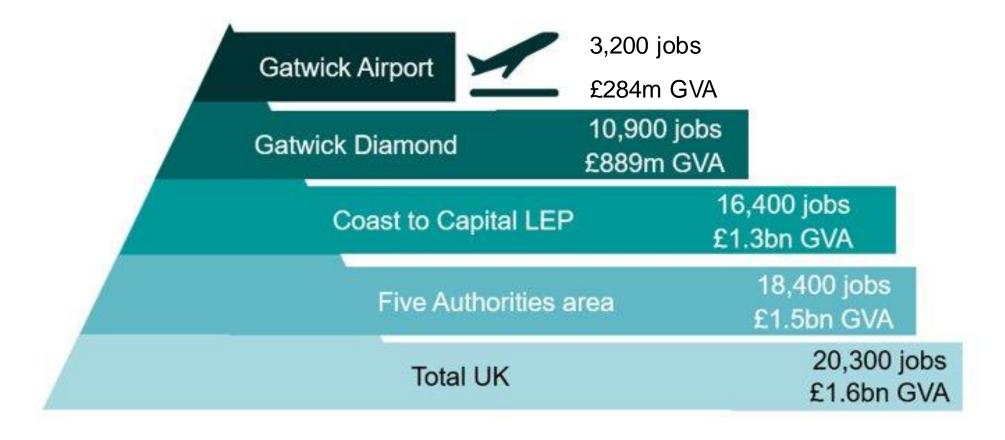
YOUR LONDON AIRPORT Gatwick

Jobs, growth and community benefits



Economics – local benefits

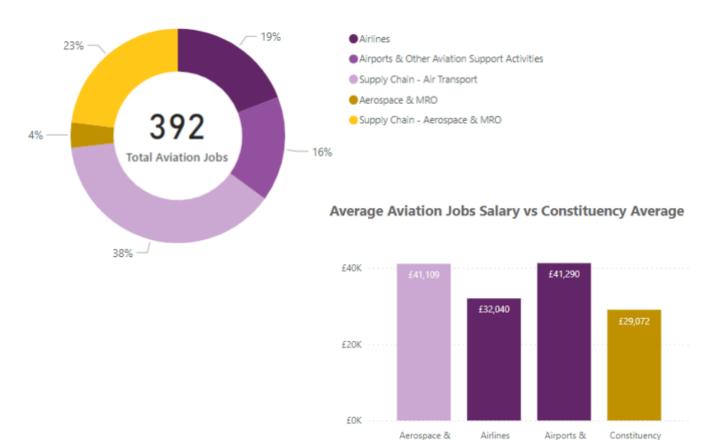
Summary of the economic impacts of the project in 2038:







Eastbourne aviation jobs in 2019



MRO



Source: Aviation Jobs in Great Britain Dashboard - York Aviation, July 2021





Other Aviation

Activities

Average Salary

Inbound tourism

- Millions of visitors from overseas arrive in the UK through Gatwick each year, underpinning extensive tourism receipts that support UK and regional employment and value-added, as well as boosting exports.
- Research from 2017 showed:
 - 5.5 million overseas visitors arrived via Gatwick in 2017 spending 40.3 million nights in the UK and adding £3.9 billion in expenditure.
 - £4.7 billion of the UK's GDP in 2017 was attributable to Gatwick's overseas visitors.
 - Overseas visitors spent 9.2 million nights staying in the South East and 21.6 million nights staying in London, having arrived at Gatwick.
- Gatwick works actively with local partners to promote tourism in Sussex, Surrey and the wider local area.



Get out and explore the area around Gatwick

We have curated some litneraries designed to help you get the most out of your time, however brief. Click through these tabs for a summary of each timed itherary, then click the link to download the full, printable version. If time is less of a concern, click through the themed litneraries on the grid below.

If you need to store luggage while out making your discoveries, click here for information on bag storage at Gatwick.

Happy explorations!





Active Outdoors

Eight ways to discover the
English coast and
countryside



Amazing Gardens
Nine amazing gardens near
Gatwick Airport



Castles & Stately
Homes
Seven castles and stately
homes to explore near
Gatwick Airport



Cultural Legends

Nine cultural legends who
lived near Gatwick Airport



and Events

Eight authentically English festivals near Gatwick Airport



English Towns & Villages

Eight quintessentially English towns and villages near Gatwick Airport



English wine, g and ale

Sampling English wine, gin and ale near Gatwick Airport



Instagrammable Moments

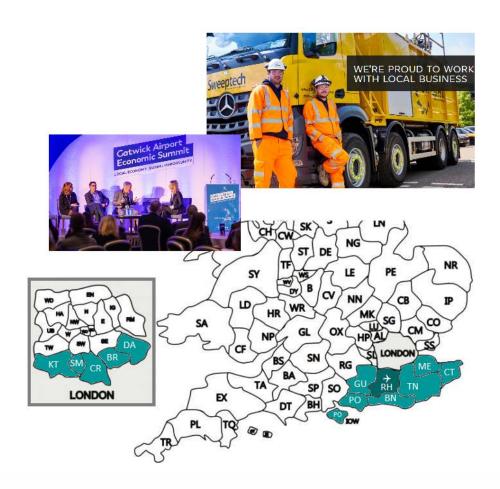
Seven Instagrammable moments near Gatwick Airport





Supporting local businesses

- Local and regional businesses can register their interest in working with Gatwick as a supplier and sign up to future newsletters, via a simple form on the airport's website.
- Small and medium-sized businesses based within RH, BN, CR, KT, TN, GU, PO, ME, CT, BR, SM and DA postcodes can register their interest to provide Gatwick and its supply chain with a range of services.
- Gatwick continues to develop its strategy to ensure the airport's procurement and supply chain spending supports businesses based in the region – building on the £113 million spent across the region in 2019.
- Gatwick recently held an Economic Summit to discuss with local business and economy stakeholders how they can work together to support growth and the regional economy.








Community benefits

Our Northern Runway Project would generate additional opportunities to support local communities, for example, through:

- Community Funding building on the success of the Gatwick Airport Community Trust and Gatwick Foundation Fund
- **Gatwick Education programme** including access to in person and online events and resources
- Partnerships to deliver key projects/outcomes
 e.g. tourism, conservation
- An Employment, Skills and Business Strategy
 Implementation Plan will be submitted as part of the
 application for Development Consent.





Environmental mitigation and reaching net zero



Page 20

Definitions

Carbon Neutral

- No GHG reduction necessary
- Offset GHG emissions

GAL has been carbon neutral since 2017 via ACA L3+

Absolute Zero

- Eliminate GHG emissions
- No offset or removals

NB

- GHG = greenhouse gas emissions
- Carbon used as shorthand

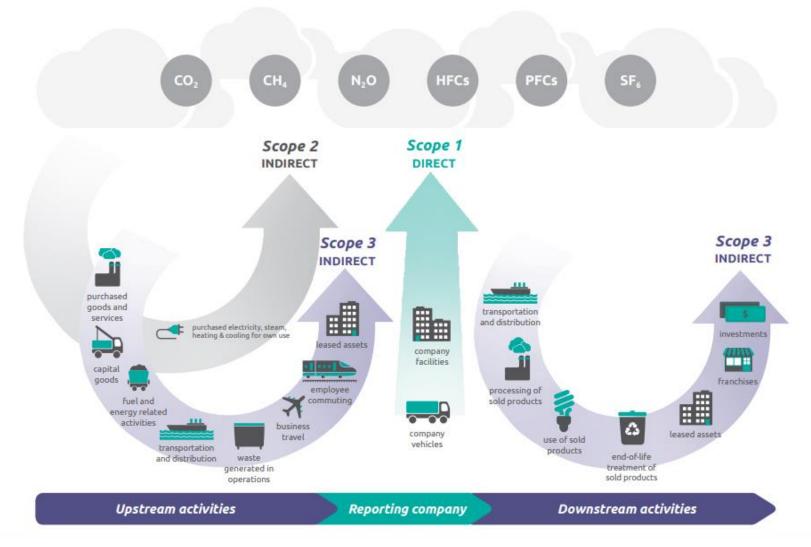
Net Zero

- Reduce GHG emissions as far as possible
- Removal of any residual GHG emissions





Scopes



GHG Protocol, World Resources Institute & World Business Council for Sustainable Development, 2013



Gatwick Airport Limited's Greenhouse Gas Emissions


Gatwick Airport Limited's Scope 1, 2 and 3 emissions are detailed below including a breakdown of each²⁴. Information on data boundaries and on verification is provided overleaf.

	2019		2020		2021		Externally Verified ¹
	Location- based	Market- based	Location- based	Market- based	Location- based	Market- based	
Scope 1 direct emissions tCO ₂ e	12,223	-	7,778	_	10,163	-	✓
Scope 2 direct emissions tCO ₂ e	25,443	5	15,394	025	13,024	12826	✓
Scope 3 indirect emissions total tCO ₂ e	696,628	683,512	193,125	193,126	136,973	131,087	✓
Total Scope 1&2 direct emissions tCO ₂ e	37,666	-	23,172	_	23,187	-	✓
Total Scope 1,2 and 3 tCO ₂ e	734,294	695,740	216,297	200,094	160,159	141,377	✓
Emissions Breakdown (tCO ₂ e)			·				
Scope 1							
Natural Gas	9,705		6,581		8,202		✓
Vehicle and equipment fuel	1,215		700		619		✓
Fire training materials (including propane)	34		16		36		✓
Refrigerant gas	1,269		481		1,306		✓
Scope 2							
Purchased electricity (location-based)	25,443		15,394		13,024		✓
Purchased electricity (market-based)	5		025		128		✓
Solar	0		0		0		✓
Scope 3							
GAL business travel (tCO ₂ e)	418		62		48		✓
Other airport operations ²⁷ (tCO ₂ e)	26,484		13,024		10,203		✓
Airport staff commuting (estimated, tCO ₂ e)	45,482		21,582		19,443		✓
Passenger surface access (estimated, tCO ₂ e)	195,692		38,176		28,646		✓
Aircraft take-off and landing cycle (estimated, tCO_2e)	426,923		118,318		76,361		✓
Aircraft engine testing (estimated, tCO ₂ e)	1,629		1,963		2,272		✓



Second Decade of Change and 2030 goals

- Northern Runway Project developed alongside our second Decade of Change to 2030 sustainability policy
- Policy sets out the Airport's goals for 2030 on:
 - the transition to Net Zero for Airport, Surface Access and Aircraft emissions by 2050
 - contributing to local environmental stewardship (waste, water and biodiversity), and
 - supporting the local economy, people and communities (noise, partnerships, diversity and accessibility).
- The 2030 goals take account of local and national sustainability priorities, and allow Gatwick to play a role in supporting the UK reaching net zero and the UN Sustainable Development Goals.







Net zero



6. Airport Emissions:

- Reducing GAL Scope 1 and 2
 emissions by a further 25% by 2030
 (i.e. reach 80% under 1990 baseline) as
 part of a science-based goal of reaching
 net zero before 2040;
- Sourcing 50% of airport network electricity and 50% of heat network from UK renewable sources via onsite generation and direct purchase agreements (PPAs) by 2030;
- Requiring all GAL and airport duty vehicles, ground support equipment and mobile construction equipment to meet zero or ultra-low emission standards by 2030.



7. Aircraft and Surface

Access Emissions:

- Playing our part in UK aviation and ground transport transition to net zero carbon.
- Working with airlines and fuel providers to implement the Sustainable Aviation decarbonisation roadmap and interim goals; and setting a science-based target for Gatwick.
- Working with transport partners to increase airport passenger and staff usage of public transport and zero and ultra-low emission journey modes to 60% by 2030.





KPI	2019	2020	2021	New KPI for 2021	Externally Verified ¹			
Airport Emissions								
Airport-wide energy and fuel consumption								
Natural gas (MWh)	61,018.24	40,276.94	47,745.64		✓			
Electricity (MWh)	150,888.78	96,913.25	89,108.60		✓			
Vehicle and equipment fuel (MI)	3.29	1.24	0.96	✓	✓			
Refrigerant gas (kg)19	790	315	887	✓	✓			
GAL energy and fuel consumption (sub-set of Airport)								
Natural gas (MWh)	52,786.69	35,792.43	44,781.70		✓			
Electricity (MWh)	99,576.69	66,026.89	61,387.33		✓			
Vehicle and equipment fuel (MI)	0.45	0.26	0.24	✓	✓			
Refrigerant gas (kg)	790	315	887	✓	✓			
Propane (tonnes)	11	5	12	✓	✓			
GAL direct emissions % cumulative change on 1990 baseline 82,843.5 tCO ₂ e (total scope 1 and 2, location-based accounting)	-54.53%	-72.03%	-72.01%		√			
Total Scope 1 and 2 per passenger (kg CO ₂ e)	0.81	2.28	3.71		✓			
Percentage of electricity from renewable sources								
% REGO certificated	100.00%	100.00%	99.62%	✓	✓			
% sleeved via power purchase agreements (PPA)	0%	0%	0%	✓	✓			
% generated onsite	0.02%	0.05%	0.05%	✓	✓			

¹⁹ For clarity and comprehensiveness, refrigerants have been included at the airport level but these result from the GAL operations.





KPI	2019	2020	2021	New KPI for 2021	Externally Verified ¹			
Aircraft and Surface Access Emissions								
GAL business travel (tCO ₂ e)	418	62	48		✓			
Other airport operations ²⁰ (tCO ₂ e)	26,484	13,024	10,203		✓			
Airport staff commuting (estimated, tCO ₂ e)	45,482	21,582	19,443		✓			
Passenger surface access (estimated, tCO ₂ e)	195,692	38,176	28,646		✓			
Aircraft take-off and landing cycle (estimated, tCO ₂ e)	426,923	118,318	76,361		✓			
Aircraft engine testing (estimated, tCO ₂ e)	1,629	1,963	2,272		✓			
Surface access to the airport								
Passenger public transport use (%) – combined rail, bus/coach use	47%	Not available	42%21		✓			
Air Quality								
Air Quality – NO ₂ annual average at on-Airport site LGW3 (ugm-3)	29	17	18		✓			
Air Quality – PM ₁₀ annual average at on-Airport site LGW3 (ugm-3)	14	14	14		✓			
Air Quality – PM _{2.5} annual average at on-Airport site LGW3 (ugm-3)	9	8	9		✓			

²⁰ Includes airport third parties ground fuels and electricity; electricity T&D losses, airport water, wastewater and waste systems.



²¹ Only partial data available for 2021, covering the period June-December 2021, due to the impact of COVID-19 on CAA survey activity.

Page 2

Carbon – Gatwick today

- Gatwick was London's first carbon neutral airport.
- Gatwick has held Airport Carbon Accreditation at level 3+ 'Neutral' level for direct emissions (Scope 1 & 2 Fuels and Electricity) since 2017.
- Airport Carbon Accreditation is a global carbon management programme for airports that independently assesses and recognises airports' efforts to manage and reduce their CO₂ emissions.

NEUTRALITY

Airports at the 'Neutrality' level are carbon neutral – but to achieve this level, they have actively reduced their carbon footprint, engaged others on the airport site to do the same and offset any residual CO₂ emissions under their direct control.

46 airports
have achieved carbon
neutrality. These
airports represent 7.1%
of global air passenger
traffic





Carbon – Northern Runway Project

- We are finalising our Carbon Action Plan (CAP) to explain how the airport will reach net zero for Scope 1 and 2 emissions (i.e. those within our control) before 2040
- The CAP will also describe how we intend to address GHG emissions from construction, surface access (passenger/staff journeys) and aircraft (Scope 3)
- The Government's Jet Zero strategy (July 2022) set a zero-emission target for "airport operations" in England by 2040 – there will be a call for evidence on this in early 2023

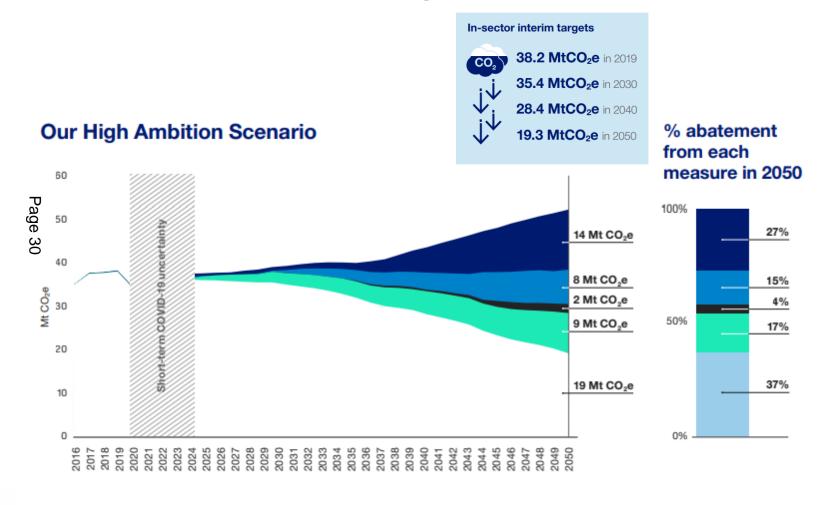







Gatwick's Northern Runway Project is compatible with the

UK's Jet Zero obligations



ETS and CORSIA Fuel efficiency improvements Zero Carbon Aircraft Abatement outside aviation sector





Gatwick's Northern Runway Project is compatible with the UK's Jet Zero obligations

Sustainable Aviation, the UK industry coalition published a Roadmap showing how UK aviation can reach net zero CO2 emissions by 2050, while accommodating further growth in line with the Government's Jet Zero Strategy.

This will be achieved through a combination of emission reductions (aircraft and fuel technologies and efficient operations) and international carbon pricing and offsets.



Sustainable aviation fuels could deliver a reduction in emissions of up to 24%



360 new aircraft are currently on order by UK airlines, which will improve the fleet-average fuel efficiency of UK aviation by 22% by 2050



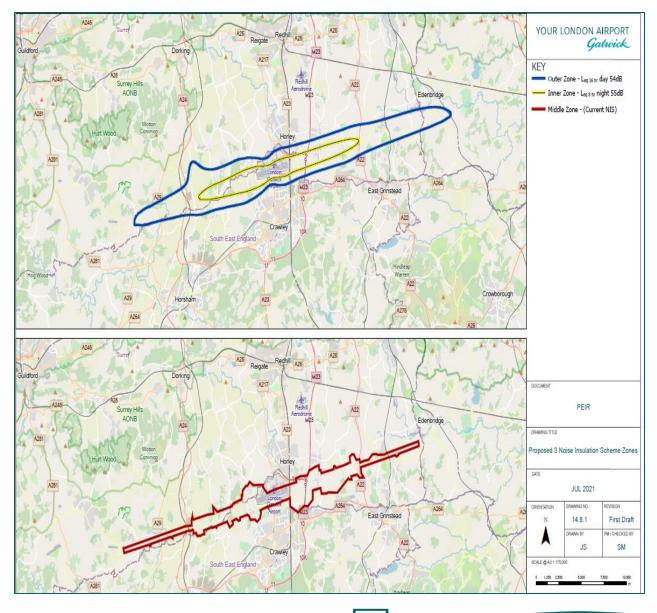
Airspace modernisation could deliver a reduction of up to **14%** in emissions by 2050





Aircraft noise

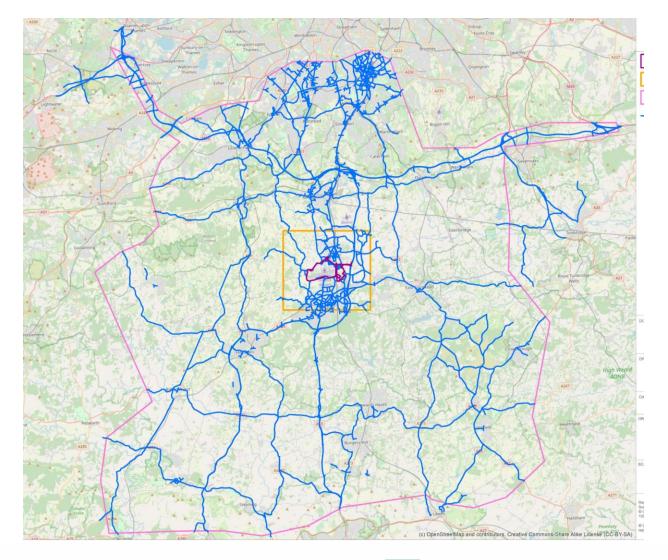
- Noise impacts are likely to be no worse than 2018 levels by 2038
- No flight path changes required so no noise impacts associated with new flight paths
- Departures only and mainly Code C (smaller aircraft)
- Mostly between 06:00 to 23:00, avoiding night-time
 - Noise Insulation Scheme:
 - Inner Zone (450 households)
 - Outer Zone (3,300 households)
 - Schools with noise sensitive teaching spaces
- We have formed a Noise Envelope Group to support continuing work on our proposal to set limits on air noise from future operations at Gatwick within the DCO







- Negligible impacts at all receptors for NO₂, PM₁₀ and PM_{2.5} in 2029 and 2032.
- No significant air quality effects predicted in any assessed years at human receptors.
- Habitat Regulation Assessment work is ongoing but no significant effects on sensitive ecological receptors are anticipated





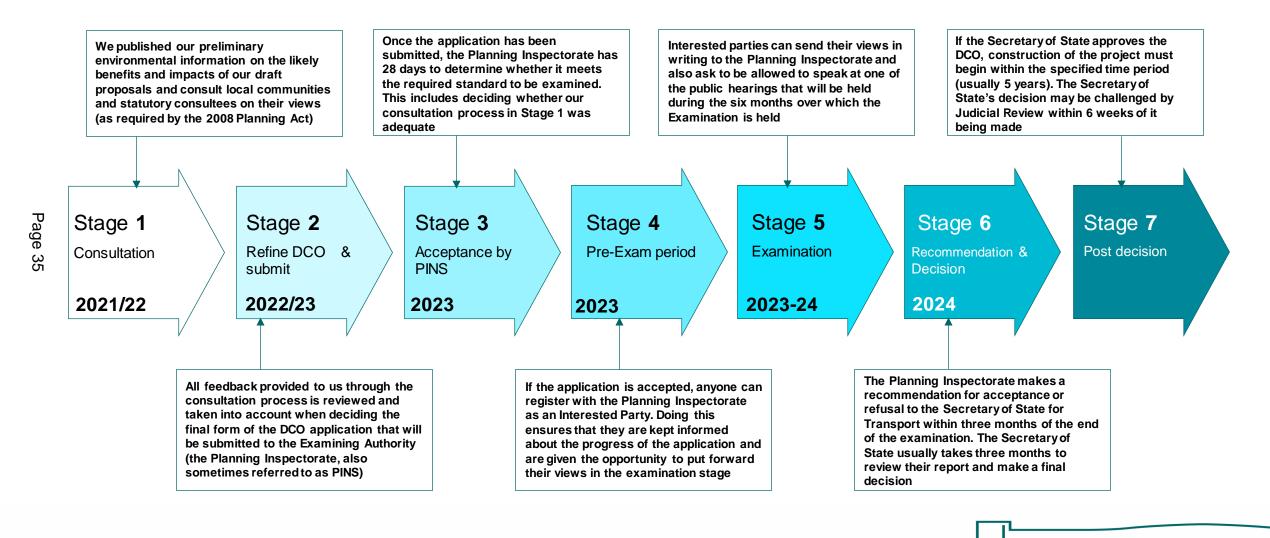


YOUR LONDON AIRPORT Gatwick

Development Consent Order process



The DCO process: The seven stages



35

END SLIDE

